Residency Planning

Class of 2015

Getting Started

The MS 4 year is stressful in a different way than MS 1-3.
 You are searching for your first job (finally, an income!)
 There are life decisions to make, and the year goes by so

quickly (it does, believe us)



What if you're undecided?

► Not too late > Don't Panic! Read Taylor or Iserson > Try Careers in Medicine https://www.aamc.org/students/medstudents/cim/ > You can apply to more than one specialty Speak with Dean Christoforou, Dr. Lucente, Clinical Dean



What if you're undecided?

- Check out subspecialty lists... a general specialty like Internal Medicine may not interest you, but Endocrinology might..
- Do electives in fields you are considering
- Read journal articles
- Remember that your choice is long-term not just the residency


Where are YOU in the decision making process?

- A. Have decided what specialty you will be applying to
- B. Are debating between 2 specialties
- C. Love everything and can't decide
- D. Feeling totally lost

Go see your Clinical Dean, Dean Christoforou, or Dr. Lucente

What is a residency application?

- Similar to AMCAS but... you need to convince them you can do the job!
- Be organized
- Application completeness and accuracy counts
- Interviewing skills
- Interaction with program other than interview day



Timelines



- > You should pay close attention to timelines
- Check individual program websites for deadlines.
 - Create an excel spreadsheet to track application, interviews, letter requirements etc..
 - Use an email address you check regularly



Help is Here

 NRMP website (www.nrmp.org)
 AAMC On-line Publication:

 Roadmap to Residency Roadmap to Residency

 ERAS website www.aamc.org/eras
 Consult with specialty advisor and your clinical assistant dean
 There is useful information at

http://sls.downstate.edu/student_ affairs/residency/index.html

More Resources

Out of state program advice

List of Downstate alumni who hold faculty positions at other out of state schools are available on the web.

http://sls.downstate.edu/student_affairs/residency/search.html

A list of specialty advisors is on-line.

- You may consult with more than one specialty advisor.
- Mentors who are not specialty advisors
- Residency placement lists
 - Check out where our graduates have matched as you decide where to apply (http://sls.downstate.edu/student_affairs/residency/placement.html

You've made a choice, now what?

Specific information about residency programs -<u>AMA-FREIDA</u> online

http://www.ama-assn.org/ama/pub/educationcareers/graduate-medical-education/freidaonline.page

- Check individual program websites
- Think about geographic location
- Talk to faculty and alums




Developing a list of programs

The inverted triangle approach

Applications
 Cast wide net
 Interviews

Rank



Pitfalls & Going "Unmatched"

Not applying to enough programs

- Not applying to a mix of programs (high end, middle range, safety)
- Not taking geographic restrictions into consideration (e.g. California, Boston, must be in a particular city)
- Focusing on advanced programs and not enough PGY-1's
- Applying to a very competitive specialty and not having a back-up plan.

Residency Program Selection

- What do I look for in a program?
 - Program Quality
 - Program Size
 - Program type: academic or community
 - Opportunities for teaching and research
 - Educational structure and support systems
 - Fellowship opportunities
 - Morale of Residents
 - Accreditation status

Residency Program Selection

- Personal Issues
 - Location
 - Cost of living
 - Proximity to family/support system
 - Housing
 - Spousal/Partner opportunities

Audition Electives

- Some fields recommend one elective at the home school (*for strong dept. letter of recommendation*) plus another at the program you desire the most = away elective (*a letter from away elective can also be used for other places*)
- Audition electives can be a double edged sword you must work very hard and do a good job. You can weaken an impression or strengthen a positive one.

Medical Student Performance Evaluation

 A.K.A. <u>MSPE</u> or Dean's Letter - SENT OCT 1
 evaluative letter drafted by clinical asst dean
 summary of your academic performance for yrs 1-3 + evaluations rec'd by early September of your senior yr
 majority of information is from clerkships
 includes positive & negative comments

➢ you will be able to read a draft of the letter during September, 2014

not critical to include electives - use LORs

THE APPLICATION

Residency Process

- Two parts of the residency process
 - The Application and The Match

• THE APPLICATION:

- Electronic Residency Application Service (ERAS) the application for regular match specialties and Urology (<u>https://www.aamc.org/students/medstudents/eras/</u>)
- Central Application Service (CAS) application process for Ophthalmology (Early Match)

Residency Process

THE MATCH

- ➤ The process by which applicants and hospitals rank their preferences and obtain "a match".
- National Residency Matching Program (NRMP) - the Match process for the "regular match"
- SFMatch Ophthalmology matching process
- ► <u>AUA</u> match process for Urology

Ophthalmology Application & Match

Registration should be going on now
 www.sfmatch.org

Download materials for Central Application Service

Rank lists get submitted to SFMatch

Ranking and Results in January 2015!

Central Application Service

- Partially on-line, but only one set of materials needs to be sent to CAS
- CAS will distribute your application and supporting documents to your list of programs.
- Check individual program deadlines

Urology Match

Urology www.auanet.org
Application is done through ERAS
Check individual program deadlines
Ranking is done on-line through auanet.org
Ranking and results in January 2015!

All Other Specialties

Application is through ERAS - Electronic Residency Application Service.

The Match process is through the National Residency Matching Program.

NRMP

National Resident Matching Program (NRMP)

- Most students obtain a residency position through this process
- It is the mechanism by which you enter the programs (in preference order) you wish to consider for residency.
- The programs also submit lists of students they wish to have in their programs in rank order.
 And then A MATCH IS MADE!



- September 2014 you will need to register online to be in the NRMP <u>www.nrmp.org</u>
- R3 System Registration, Ranking and Results
- System in which students and hospitals rank their selections.
- ➢ Fee is \$60
- ALL students applying for residency- including those applying to Early Match specialties must register.

Other Types of Matches

Other Matches Armed Services Residency Canadian Match Couples Match (part of NRMP) See Christoforou > Outside the Match? ≻Not permitted by the NRMP ► Penalties involved Check w/ Christoforou

Program Terminology

"C" - Categorical Program

Program that you go directly into to complete a residency (e.g. Internal Medicine, General Surgery, Pediatrics)

"A" - Advanced Program

- Program that generally requires one general year prior to starting (e.g. Radiology, Dermatology etc.)
- "P" Preliminary Program
 - One-year program generally in preparation for an advanced program; includes Transitional Year

Program Types

Some specialties have both Categorical and Advanced Programs - be aware of what type you are applying to (e.g. Anesthesiology, Emergency Medicine)

Meeting in August for students applying to both Advanced and Preliminary programs.





What needs to be in on September 15?

- Your MyERAS application demographics/CV info
- Your medical school transcript
- Your NBME transcript
- Letters of Recommendation can come in on a rolling basis, as long as they are in by program deadlines (which vary)
- MyERAS can be transmitted without personal statement ... statement can be sent later. However its best to get it in by September 15th



Updating parts of ERAS after it is sent is possible, but you should not transmit the application until you feel it is as complete and accurate as possible.

Updating could include - adding the name of a letter writer, change of home or e-mail address etc...

Keep in mind, in most cases, the application will have been downloaded the first time ERAS is transmitted.

Who is it best to get a letter of recommendation from?

- A. Department Chair
- B. Mid-level attending you worked with on a rotation who gave you Honors and can speak to your clinical skills
- C. Resident you worked with
- D. Senior attending who complimented you on an excellent presentation
- E. A world renowned physician who met you on your visiting elective

Letters of Recommendation

Faculty Letters - Important part of your application
Most programs require 3 letters

You may want to ask for 4 ... just in case...
ask if they can write you a positive letter
needs to be someone who has worked with you, preferably in the clinical setting
letters should be from faculty (not residents)
Department Chair's letter

Transcripts

Target date should be Sept 15th
 Elective & Subinternship grades tend to come in faster than clerkship grades.

- Student may request transcript to be held until a certain grade is in.
- Updated Transcripts can be re-transmitted; we suggest no more than one more time

Transcripts

Each student must complete a "Request for Residency Transcript" Form in the Registrar's office at least one week prior to September 15th.

ERAS - \$5 flat fee each time transcript is requested.

All fees paid to Bursar - receipt to Registrar.

USMLE Transcript

- Most, if not all, programs wish to see your USMLE scores.
- ERAS You must <u>assign</u> the USMLE transcript to be sent to all programs you wish to send it to.
- Information is transmitted directly from NBME to ERAS post office.
- \$75 flat fee each time you order transcript through ERAS.

Curriculum Vitae

- Summary of your academic and professional activities. Helps gather info needed for ERAS.
- Most students construct their own "CV"
- Can be created by ERAS format a little stiff
- Some faculty writing letters of recommendation may ask you for one.
- May want to send to non-ERAS programs.
- Nice to bring on interviews

Curriculum Vitae

- Primarily medical school activities
- Can include pre-medical (college) research or other experience related to the medical field.
- No need to include every job
- Honors section do not list courses
- Include e-mail address and contact info
- Christoforou, Lucente or your clinical assistant dean can review your CV
- Sample http://sls.downstate.edu/student_affairs/residency/index.html

Personal Statement

- Most time-consuming (some say difficult) part of the application
 Christoforou, Lucente, or your clinical dean
 - can review your personal statement
- Some faculty review personal statements
- Be prepared to write several drafts.
- No longer than 1 page, 12 pt font, one inch margins all around.
- Samples http://sls.downstate.edu/student_affairs/residency/index.html

Personal Statement

Personal statement is basically a summary of your reasons for going into the specialty you've chosen.

Needs to be interesting but not "off the wall"

- Needs to be grammatically correct know any English majors?
- Needs to be upbeat remember this is the interviewers' first impression of you.
- Do NOT write fiction!

Personal Statement

Some intros students have used in the past... Patient story (no names.. Mr. C.) Biographical intro Physician role model Personal/Medical experience that influenced them > You need to promote yourself without sounding full of yourself... can be tricky. > Avoid controversial topics - could go over really well with some and not at all with others. Remember your audience.

Honesty is the best policy

- Do NOT "pad" your ERAS application or your CV.
- ERAS Integrity Promotion Program
- Be prepared to talk about any activity you list on your CV, ERAS application or personal statement.
- Have concerns about a question on ERAS/ or Interview? Ask your clinical assistant dean or Christoforou.

POST-APPLICATION

Interviewing

- Interviewing Do's and Don'ts session with Drs. Lucchesi & Macrae in October.
- Careers in Medicine website also has sample interview questions
- Ask PGY-1 residents about the questions they were asked



Interviewing

Scheduling Issues


- Do NOT assume you will be granted time off for interviews! You must request the time and need to be reasonable. Usually one day off per week for interviewing is permissible.
- Careful with scheduling of Step 2CS!
- NO days off during Anesthesia clerkship or Subinternship
- Traveling far away? You may need more than one month for interviewing

NRMP Algorithm

How the match process works....

•NRMP website describes the algorithm is designed to give you the program that you have ranked the highest which also wants you

Meetings in December and January to discuss how to rank programs



Match Day

Friday, March 20, 2015!!

Plan to be in the NYC Metropolitan area Monday, March 16 -Friday, March 20

